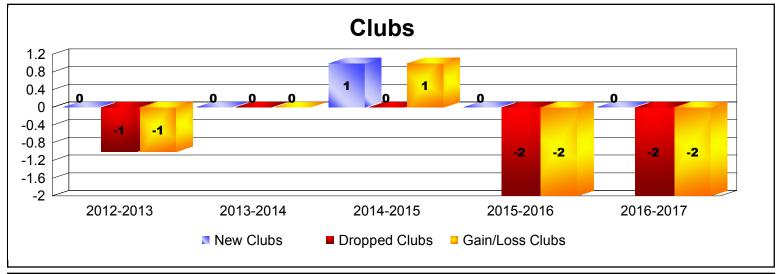
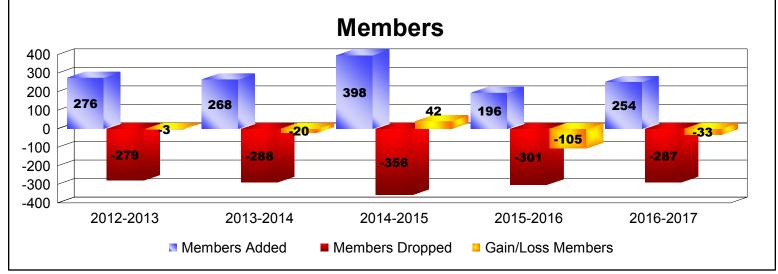
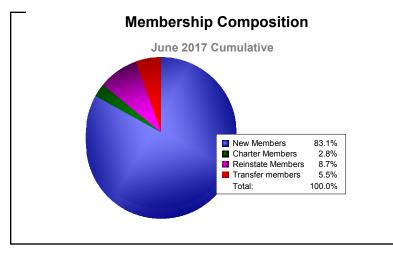
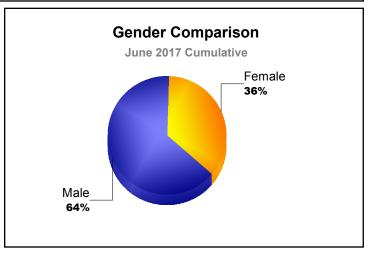
Year	New Clubs	Dropped Clubs	Gain/ Loss Clubs	New Members	Charter Members	Reinstate Members	Transfer Members	Total Member Added	Total Members Dropped	Gain/ Loss Members
2012-2013	0	-1	-1	240	1	17	18	276	-279	-3
2013-2014	0	0	0	230	3	15	20	268	-288	-20
2014-2015	1	0	1	339	25	16	18	398	-356	42
2015-2016	0	-2	-2	173	3	6	14	196	-301	-105
2016-2017	0	-2	-2	211	7	22	14	254	-287	-33
Average	0	-1	-1	239	8	15	17	278	-302	-24



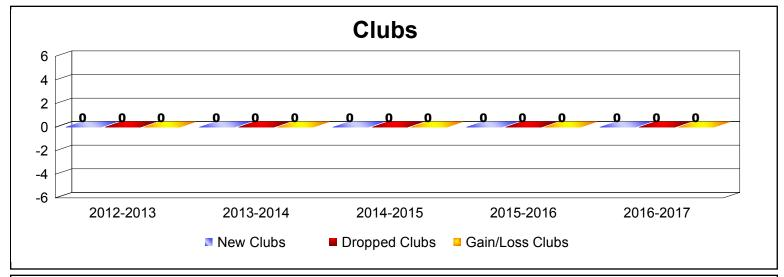


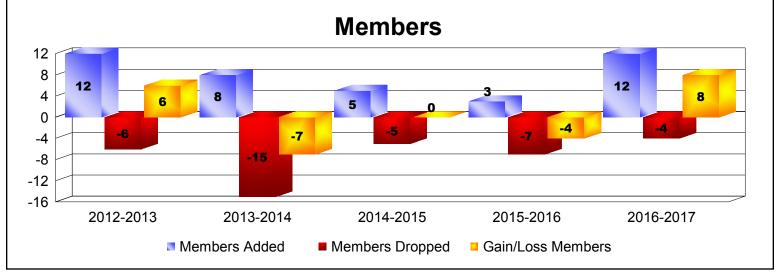


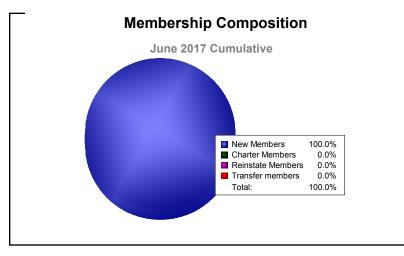


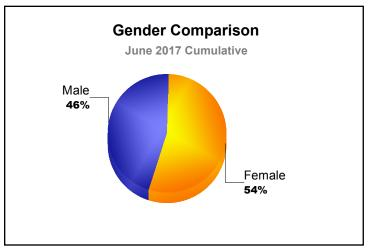
MBR0065 Page 1 of 3 7/21/2017 12:51:44PM

Year	New Clubs	Dropped Clubs	Gain/ Loss Clubs	New Members	Charter Members	Reinstate Members	Transfer Members	Total Member Added	Total Members Dropped	Gain/ Loss Members
2012-2013	0	0	0	12	0	0	0	12	-6	6
2013-2014	0	0	0	7	0	1	0	8	-15	-7
2014-2015	0	0	0	5	0	0	0	5	-5	0
2015-2016	0	0	0	2	1	0	0	3	-7	-4
2016-2017	0	0	0	12	0	0	0	12	-4	8
Average	0	0	0	8	0	0	0	8	-7	1



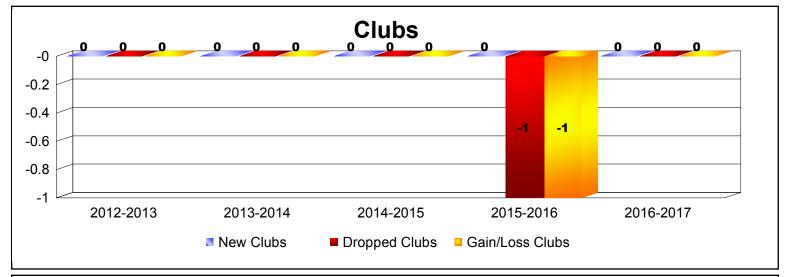


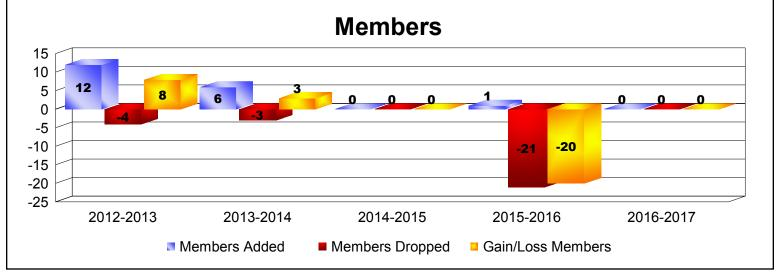




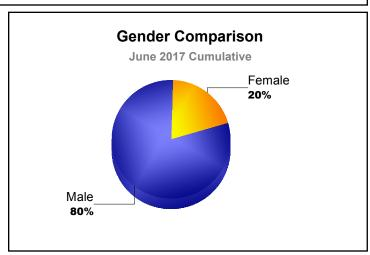
MBR0065 Page 2 of 3 7/21/2017 12:51:44PM

Year	New Clubs	Dropped Clubs	Gain/ Loss Clubs	New Members	Charter Members	Reinstate Members	Transfer Members	Total Member Added	Total Members Dropped	Gain/ Loss Members
2012-2013	0	0	0	12	0	0	0	12	-4	8
2013-2014	0	0	0	6	0	0	0	6	-3	3
2014-2015	0	0	0	0	0	0	0	0	0	0
2015-2016	0	-1	-1	1	0	0	0	1	-21	-20
2016-2017	0	0	0	0	0	0	0	0	0	0
Average	0	0	0	4	0	0	0	4	-6	-2









MBR0065 Page 3 of 3 7/21/2017 12:51:44PM